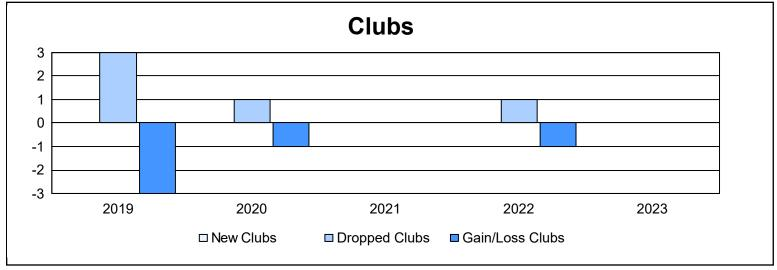
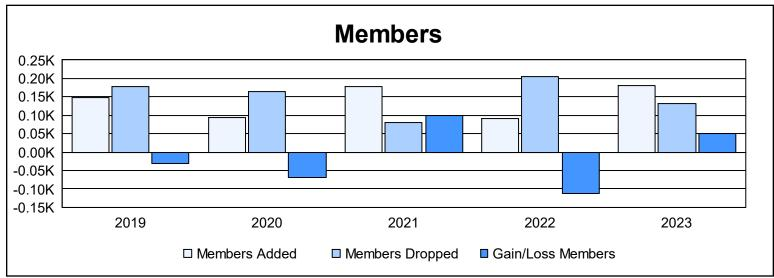
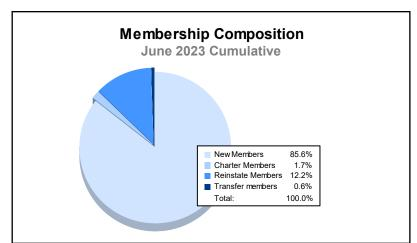
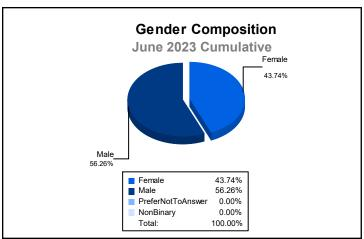
District LD 6 As of June 2023 Cumulative

Year	New Clubs	Dropped Clubs	Gain/ Loss Clubs	New Members	Charter Members	Reinstate Members	Transfer Members	Total Member Added	Total Members Dropped	Gain/ Loss Members
2018-2019	0	3	-3	124	12	7	4	147	177	-30
2019-2020	0	1	-1	87	2	4	2	95	164	-69
2020-2021	0	0	0	175	0	2	1	178	79	99
2021-2022	0	1	-1	84	0	5	2	91	204	-113
2022-2023	0	0	0	155	3	22	1	181	131	50
Average	0	1	-1	125	3	8	2	138	151	-13









MBR0065 Page 2 of 2 5/10/2024 0:27:33PM